

# Portable Multi-Channel Data Acquisition Recorder DAS240 Series



The DAS240 is ideal for measuring and recording common parameters such as voltage, current, temperature, pressure, and more with sampling rates up to 1,000 samples per second. It includes 20 universal analog inputs with convenient screw terminals, and an expandable design to support up to 200 channels. This data logger also provides digital inputs and alarm outputs for process monitoring applications.

Measurements can be viewed graphically and numerically on the 10-inch color touchscreen. Icon driven menus make it easy to navigate through the user interface, and a channel setup screen displays the settings for all channels including measurement type, filter settings, and scaling.

The DAS240 provides LAN connectivity and LabVIEW<sup>™</sup> drivers for remote control and logging data directly to a PC. Free additional software is also available for viewing acquired data, transferring files, and exporting to common file formats.

The DAS240 data acquisition recorder features 32 GB of solid-state memory for recording data over extended periods of time. When equipped with the optional internal battery (-BAT option), the DAS240 can run for up to 15 hours without connecting to external power.

#### Main applications

- Temperature logging with thermocouples and platinum resistance temperature sensors
- Voltage measurements from ± 0.5 mV to ± 100 V (CAT I 100 V)
- 4-20 mA current loop measurements
- Frequency, pulse totalization and pulse rotation measurements, which can be expressed in RPM (rotations per minute)

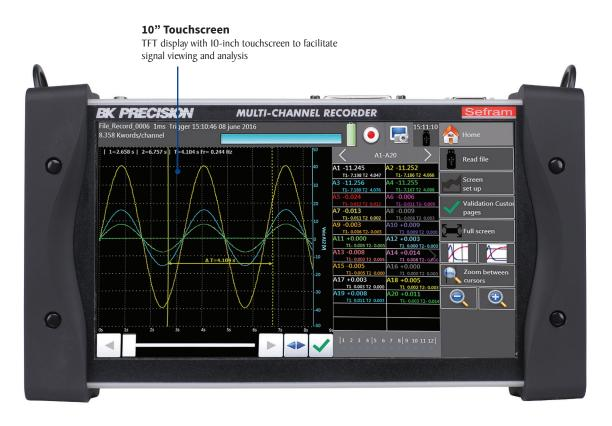


Expandable 20-channel analog modules

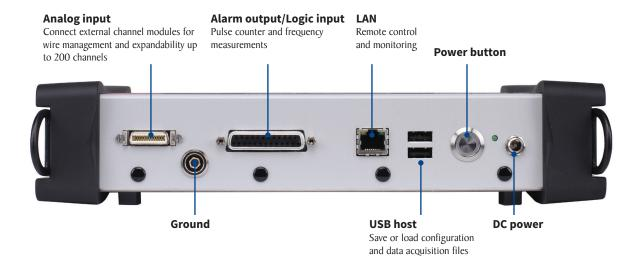
#### Features and benefits:

- Wide IO" touchscreen TFT display
- Extended battery life of up to I5 hours (-BAT)
- 20 universal analog input channels, expandable to 200 channels
- Versatile temperature measurements supporting thermocouples and PtI00 / PtI000 temperature sensors
- Measure voltage to  $\pm 100$  V, resistance to  $10 \text{ k}\Omega$  and current (with optional shunt input-terminal block)
- 16 bit vertical resolution
- Recording interval (sampling rate) up to 1 ms
- 12 logic input/output channels
- 4 timing logic input channels for pulse count, frequency and PWM measurements
- 4 alarm outputs
- 32 GB internal solid state memory
- WiFi monitoring and control (standard USB WiFi dongle required)
- 2 USB Host ports and I LAN interface
- Virtual Networking Computing (VNC) capability for replicating the instrument's front panel interface on a PC

# **Front panel**



## Top input and connection panel

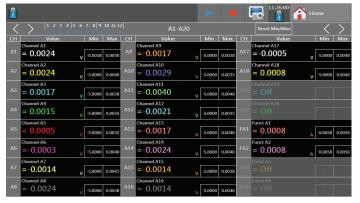


2 sefram.com bkprecision.com

# Flexible operation



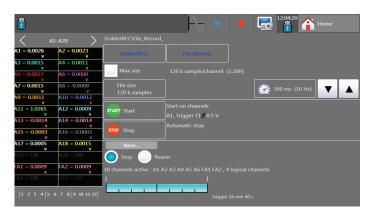
Large display with icon-driven menus for easy setup and operation.



Numerical display of measured values



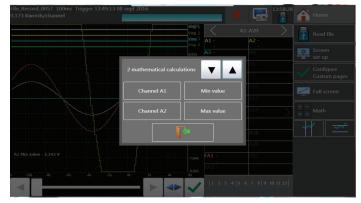
Measurement display with zoom and cursors



Comprehensive triggering capabilities: Configure triggers on analog and logic channels. Select from multiple combinations of thresholds, channels and conditions.



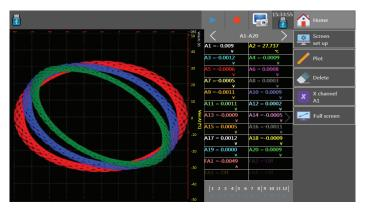
Channel setup displays all parameters on a single screen



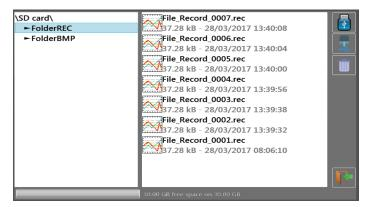
Math calculations between channels

3 sefram.com bkprecision.com

### The tools you need



XY mode for plotting one varying voltage versus another



Internal file management



#### Virtual Network Computing (VNC) capability

The recorder's built-in VNC capability, based on the Remote Frame Buffer protocol (RFB), provides a graphical desktop sharing system to remotely control the instrument from another computer. VNC is platform independent and provides a means to control all functions of the instrument through a graphical interface replicating the instrument's front panel, using a mouse and keyboard.



#### Expandable up to 200 analog channels

The DAS240 series provides a flexible and scalable analog channel concept. Each unit is supplied with one 20-channel analog module and 20 screw input terminal blocks. By daisy-chaining additional modules, the total number of channels can be incremented by 20 to a maximum of 200 channels (10 modules). These modules can be pre-wired to the UUT and stationary in multiple locations while the instrument is moved to each location for recording. This helps with wire management and setup time.

#### **Optional accessories**



The 50  $\Omega$  shunt can be used to record the output from 4-20 mA loop sensors.



Rugged carrying case



Spare analog input connectors 20 pack



Logic channels patch cord



Isolated logic channel module

4 sefram.com bkprecision.com

# **Specifications**

	Analog Channels	;	
Analog Input Channels	20 standard, expandable to 200 with optional 20-channel modules		
DC Voltage			
Ranges	± (0.5, 1, 2.5, 5, 10, 25, 50, 100) mV ± (0.5, 1, 2.5, 5, 10, 25, 50, 100) V		
Maximum input Voltage	100 V DC		
Accuracy	0.1% of the full scale ±10 μV		
Temperature with Thermo	couples		
Sensors Range by Type (Cold junction compensation: ±0.5 °C)	J	-210 °C to 1200 °C	
	K	-250 °C to 1370 °C	
	Т	-200 °C to 400 °C	
	S	-50 °C to 1760 °C	
	В	200 °C to 1820 °C	
	E	-250 °C to 1000 °C	
	N	-250 °C to 1300 °C	
	С	0 °C to 2320 °C	
	L	-200 °C to 900 °C	
	R	-40 °C to I500 °C	
Temperature with Pt100 ar	nd Pt1000		
Current	I mA (Pt100), 100 μA (Pt1000)		
Range	-200 °C to 850 °C		
Measurements	2 and 3 wires		
Accuracy (at 20 °C)	0.3 °C ±0.1% of reading		
Compensated Resistance	2 wires	30 Ω max.	
	3 wires	50 Ω max.	
Resistance			
Ranges	I k $\Omega$ and IO k $\Omega$		
Accuracy	I $\Omega$ (range I k $\Omega$ ) and IO $\Omega$ (range IO k $\Omega$ )		
	Logic Channels		
Logic Input/Output			
Number of Channels	12		
Maximum Permitted Voltage	24 V Cat I		
Input Impedance	4.7 kΩ		
Sampling Rate	I ms max.		
Timing Input			
Number of Channels	4 (KI to K4)		
Maximum Permitted Voltage	24 V Cat I		
Input impedance	4.7 kΩ		
Sampling Rate	I ms max.		
Pulse Counter	0 to 10 Million, accuracy 0.1%		
Frequency Measurement	I Hz to I0 kHz, accuracy 0.1%		
PWM Measurement	IOO Hz to 2 kHz, accuracy 0.1%		
Alarm Output		-	
	4 Alarms (A, B, C, D)		
Number of Channels	4 Alarn	ns (A, B, C, D)	

Acc	uisition System		
Resolution	16 bit		
Acquisition System	Scan, one sample per channel		
	V >50 mV I ms to 20 min		
Sampling Interval	V ≤50 mV, thermocouples and PtI00 / PtI000	2 ms to 20 min	
Trigger	Date, delay, threshold, edge level, combination of thresholds (and/or), word on logic channels		
Pre-trigger	Variable from 0 to 100k samples		
	General		
Internal Flash Drive Size	32 GB		
Maximum File Size	2 GB		
Operating Temperature	0 °C to 40 °C, 80% RH (no condensation)		
Storage Temperature	-20 °C to 60 °C		
Display	IO" TFT touchscreen LCD, backlit, IO24 x 600 dots		
Power Supply	IS V / 4 A max with main adapter (I00 / 240 VAC)		
Interfaces	2 x USB host, LAN (10/100 base-T with RJ45 socket)		
Battery (-BAT)	Non removable, Lithium-ion		
Typical Battery Life (-BAT)	I5 hours with standby mode, I0 hours without stand-by mode		
Safety	Cat I 100 V, according to IEC61010-1		
Weight	DAS240 / 3.3 lbs (I.5 kg)		
	DAS240-BAT / 4.5 lbs (2 kg)		
Dimensions (W x H x D)	2.6" x II.7" x 6.9" (	66 x 298 x 176 mm)	
Warranty	Two Years		
Supplied Accessories	Main adapter 100 / connector <sup>(1)</sup> and backsh measurement mo I measurement module ( terminals, stylus, so calibration certific	ell, I cable (70 cm) fo dule connection, (20 channels) with inp ft wipe, screwdriver,	
Ouden lefe our et	ion for Optional Ac		

Order Information for Optional Accessories		
902401000	20-channel analog module with 20 input terminal blocks	
902401050	Analog input terminal blocks 20 pack	
902408000	Rugged carrying case	
902407000	Logic channels patch cord	
902406500	4 to 20 mA / 50 $\Omega$ shunt	
902409000	19" rack-mount kit	
902409500	US Mains power adapter	
978553000	EU Mains power adapter	
917008000	Isolated logic channel module	

 $<sup>^{\</sup>mbox{\tiny (I)}}$  User configurable with solder cups

5 v062223 sefram.com bkprecision.com

# BK PRECISION

#### **About B&K Precision**

For more than 70 years, B&K Precision has provided reliable and value-priced test and measurement instruments worldwide.

Our headquarters in Yorba Linda, California houses our administrative and executive functions as well as sales and marketing, design, service, and repair. Our European customers are most familiar with B&K through our French subsidiary, Sefram. Engineers in Asia know us through our B+K Precision Taiwan operation. The independent service centers in Singapore and Brasil service customers in Singapore, Malaysia, Vietnam, Indonesia and South America, respectively.



### **Quality Management System**

B&K Precision Corporation is an ISO9001 registered company employing traceable quality management practices for all processes including product development, service, and calibration.

ISO9001:2015

Certification body NSF-ISR Certificate number 6Z241-IS8



#### Video Library

View product overviews, demonstrations, and application videos in English, Spanish and Portuguese.

http://www.youtube.com/user/BKPrecisionVideos

#### **Product Applications**

Browse all of our supported product and mobile applications.

http://bkprecision.com/product-applications



#### **About Sefram**

Established in 1947, Sefram has been designing and manufacturing data recorders for more than 70 years. Sefram joined the test and measurement division of Schlumberger in 1978, and has been a subsidiary of B&K Precision since 2004. Certified ISO 9001, Sefram's strategy is to provide innovative and high-quality test and measurement products for electronic and electrical applications.

